Fabry Findings



Issue No. 3 | Spring 2020



In this issue we focus on depression, its impact on Fabry symptoms, how to identify the signs and what treatments are available

Head over to Research News (page 6) to read about a study which has shown the beneficial effects of using psychological counselling for the treatment of depression associated with Fabry disease.

The study showed that the benefits of counselling continued for six-months after counselling had ended and were seen whether an individual had received face-to-face or telephone counselling.

This not only highlights the importance of localised psychological services, but is encouraging, in that individuals who receive counselling via telephone, if they cannot attend appointments due to their condition, get the same benefits as those who see a counsellor in person.

What is Fabry?

Fabry disease is a rare, X-linked inherited condition which is estimated to affect around 1 in 100,000 people.¹



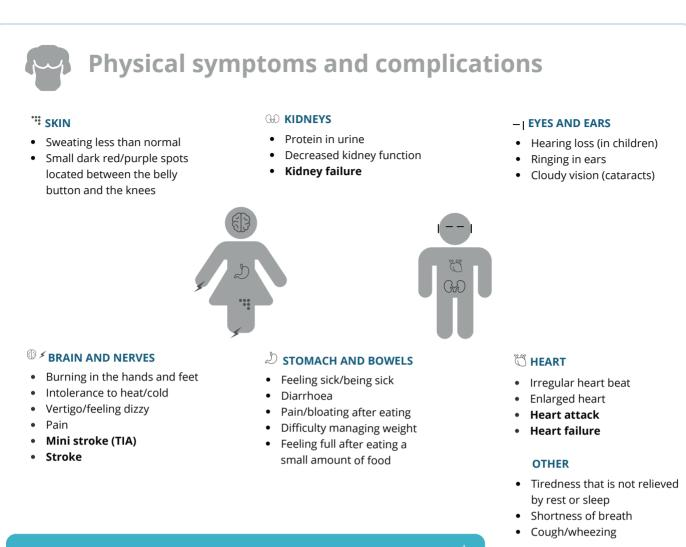
Information on how Fabry is inherited can be found on page 9.

In Fabry, an absence or reduced level of an enzyme called α -galactosidase A (α -Gal A), means that the body cannot break down certain types of fats, called globotriaosylceramide (GL-3 or Gb3) and plasma globotriaosylsphingosine (lyso-Gb3), and Gb3 builds up in a variety of cells in the body.¹

This build-up causes damage to tissues and organs and leads to a range of **physical** symptoms and **complications**, which vary from one person to another.¹



Information on the physical and psychological symptoms associated with Fabry can be found on pages 2 and 3.



Physical symptoms and **complications** vary from one person to another

or at

1)	Symptomatic treatme
	refers to a treatment
	therapy (e.g. heat) th
	eases the symptoms o
	disease (e.g. pain) with
	having any effect on t
	disease itself

Physical symptoms vary over time and do not always respond to **symptomatic** treatment which can, in turn, lead to psychological problems, such as depression and anxiety.



A vicious cycle is when one problem causes another problem, which then makes the first problem worse

Psychological - relates to the mind and feelings

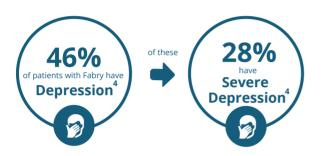


Psychological symptoms can cause individuals to experience physical symptoms such as fatigue and gastrointestinal problems and so a vicious cycle develops.



Depression in Fabry

Around **10–25%** of the general population experience **depression** or **anxiety** at least once over their lifetime.² The numbers are much higher in those with Fabry disease.³



More Fabry males report severe depression than Fabry females (36% vs 22%). ⁴

Men with Fabry are more likely to have higher scores for symptoms of anxiety and depression than women with Fabry, or those without Fabry.⁵

Higher scores for anxiety and depression are also reported in adolescents with Fabry compared with those without the disease.⁶

Patients whose depression is associated with a chronic condition, cope better with their illness and its symptoms when their depression is treated.

> It is important to be aware of the potential warning signs of depression and to seek medical help




Nobody knows why there are high rates of depression in Fabry

Depression is often undiagnosed; **88% of mild-to-moderate** and **72%** cases of **severe depression** went undiagnosed in Fabry patients.⁴

> Self-reported is when someone provides information about their own symptoms

Almost half of individuals with Fabry who **self-reported** depression had not received treatment for their depression.⁷



For information on how depression is treated go to page 5.

High rates of depression in Fabry contributes to the morbidity and mortality of the disease²

) Morbidity refers to having a disease or symptom of a disease

Mortality refers to the number of deaths caused by a disease

Signs of depression can be found on page 4.

Depression in Fabry

Signs of depression are complex and, like the physical symptoms associated with Fabry, can vary widely from one person to another.

An individual can have and show a mixture of **psychological**, **physical** and **social** signs that they are depressed.

Signs of depression



Signs of depression

Psychological 🥱	Physical 🌱	Social 🛟
Low mood or sadness that does not go away	Moving or speaking more slowly than usual	Avoiding contact with friends and taking part in fewer social activities
Feeling hopeless and helpless	Decrease in physical activity	Neglecting hobbies and interests
Having low self-esteem	Changes in appetite or weight (increased or decreased)	Having difficulties in your home, work or family life
Feeling tearful	Constipation	
Feelings of guilt	Unexplained aches and pains (e.g. headache/ stomach ache)	
Feeling irritable and intolerant of others	Lack of energy or enthusiasm	
Having no motivation or lost interest in doing things they used to enjoy doing	Low sex drive	
Finding it difficult to make decisions	Menstrual cycle changes	
Not getting any enjoyment from life	Sleep disorders (e.g. lack of sleep, too much sleep, early morning waking)	
Feeling anxious or worried		
Thoughts of self-harm		
Suicidal thoughts or attempts		

Treatment for depression



Treatment for depression usually involves a combination of **self-help**, talking therapies (e.g. counselling) and medicines.

Treatment depends on whether the depression is mild, moderate or severe

Self-help for depression includes talking to a friend or relative, books, apps and online tools

Treatment recommendations

Treatment recommendations are based on whether the person has mild, moderate or severe depression.











Research news

Treatment of depression in adults with Fabry disease was published in JIMD Reports.⁸

🛃 The study

'Treatment of depression in adults with Fabry disease' was published in JIMD Reports.⁸

The researchers ran a **pilot study** to examine the effects of psychological **counselling** for depression, **adaptive functioning**, **quality of life (QoL)**, and perception of pain, in Fabry disease.

The use of **telecounselling** was also studied in this group of patients.



A pilot study is a small-scale study, which is carried out to see if a large-scale study is worth doing



Counselling is a form of therapy that helps a person think about the problems they are experiencing in their life so they can find new ways of dealing with them



Adaptive functioning is how well a person handles the common demands of life and how independent they are

Quality of life (QoL) relates to the mental and physical wellbeing of an individual

Telecounselling involves a person talking to their counsellor over the phone instead of in person (face-to-face) 9

Telecounselling is useful to help with barriers to in-person counselling, for example, when there is a lack of localised services or when an individual receives treatment at home

🛃 The study



'Treatment of Depression in Adults with Fabry Disease'

To join the study individuals had to meet the following **eligibility** criteria:

- Have Fabry disease
- Be at least 18 years old
- Speak English

R¹⁾

Eligibility criteria are a set of rules that a person must meet to join a study

Patients completed three questionnaires, one of which assessed if they showed signs of depression

> Randomised refers to people being put, by chance, into separate groups that compare different treatments or interventions e.g. counselling

Individuals who showed signs of depression were **randomised** into one of two groups which received face-to-face or telecounselling.

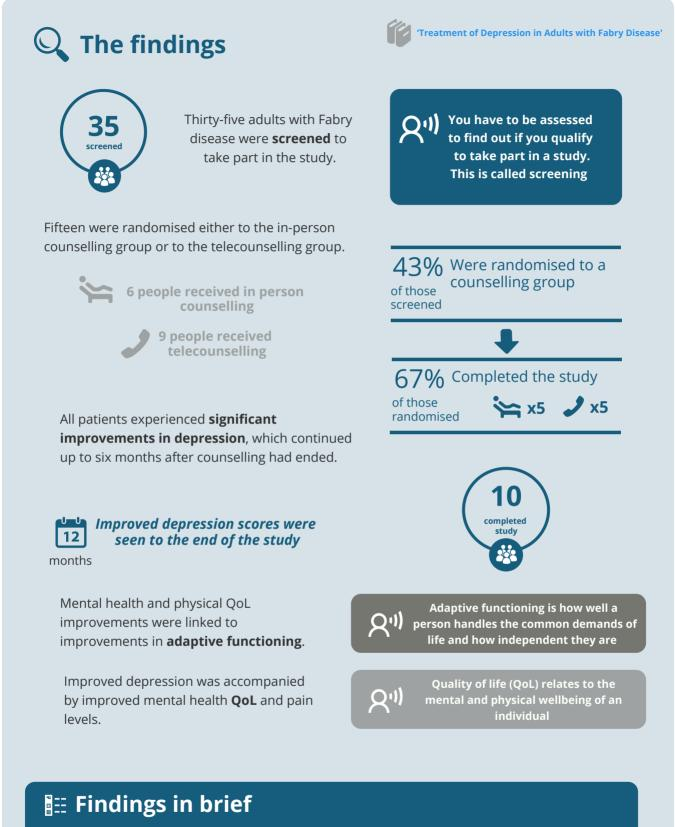




Patients completed six months of face-to-face or telecounselling (once every two weeks) with the same psychologist, followed by six months without counselling during the **follow-up** period.

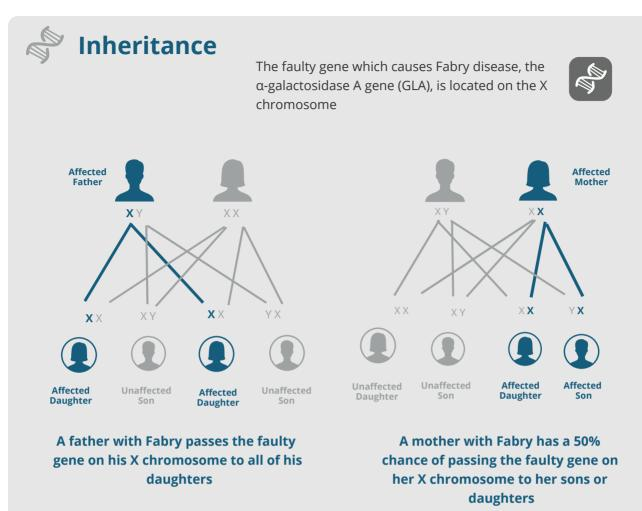
During the counselling and follow-up period patients completed questionnaires every three months (self-reported) to assess depression, adaptive functioning, QoL and how much pain they experienced.





This study demonstrated the benefits of using psychological counselling for treatment of depression in individuals with Fabry disease.

Benefits continued to be seen long after counselling had been completed.



His son's do not inherit Fabry because they inherit his Y chromosome

References

1. Germain DP. Fabry disease. Orphanet J Rare Dis. 2010;5:30.

Muller MJ. Neuropsychiatric and psychosocial aspects of Fabry disease. In: Mehta A, Beck 2. M, Sunder-Plassmann G, editors. Fabry Disease: Perspectives from 5 Years of FOS. Oxford 2006. Bolsover FE, Murphy E, Cipolotti L, Werring DJ, Lachmann RH. Cognitive dysfunction and 3. depression in Fabry disease: a systematic review. | Inherit Metab Dis. 2014;37(2):177-87. Cole AL, Lee PJ, Hughes DA, Deegan PB, Waldek S, Lachmann RH. Depression in adults with 4. Fabry disease: a common and under-diagnosed problem. J Inherit Metab Dis. 2007;30(6):943-51. Sigmundsdottir L, Tchan MC, Knopman AA, Menzies GC, Batchelor J, Sillence DO. Cognitive 5. and psychological functioning in Fabry disease. Arch Clin Neuropsychol. 2014;29(7):642-50. 6. Bugescu N, Naylor PE, Hudson K, Aoki CD, Cordova MJ, Packman W. The Psychosocial Impact of Fabry Disease on Pediatric Patients. | Pediatr Genet. 2016;5(3):141-9. Lohle M, Hughes D, Milligan A, Richfield L, Reichmann H, Mehta A, et al. Clinical prodromes 7. of neurodegeneration in Anderson-Fabry disease. Neurology. 2015;84(14):1454-64. Ali N, Gillespie S, Laney D. Treatment of Depression in Adults with Fabry Disease. JIMD Rep. 8. 2018;38:13-21.







Fabry International Network

Fabrynetwork.org

